

As explained in TD-101, insulating glass Uvalues vary with airspace width, gas fill type and gas fill quantity. TD-128 shows performance data for Sungate 100® Low-e glass in double and triple glazed insulating glass units. This TD shows how U-values vary in double glazed insulating glass units, and in triple glazed insulating glass units, using Solarban 60® Low-e glass.

Using the LBNL WINDOW5 computer program, individual models were run for 7 different IG unit gap widths, and for 6 different gas fill configurations. As you can see from the graphs, there is an optimum gap width for each different gas fill configuration.

Notice that in both double-glazed and triple-glazed IG units, the line for "100% argon filled", nearly overlaps the line for "5% air & 95% argon filled". This

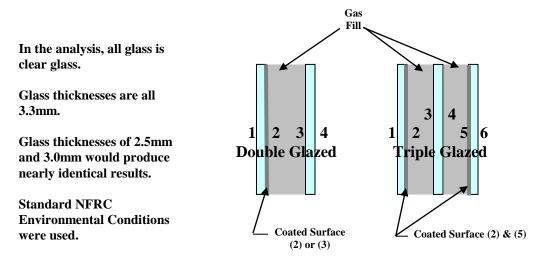
means they are very close in performance.

Gap widths analyzed:

- .250"
- .313"
- .375"
- .438"
- .500"
- .563"
- .625"

Gas mixtures analyzed:

- 100% air
- 5% air & 95% argon
- 100% argon
- 12% air, 22% argon & 66% krypton
- 5% air & 95% krypton
- 100% krypton

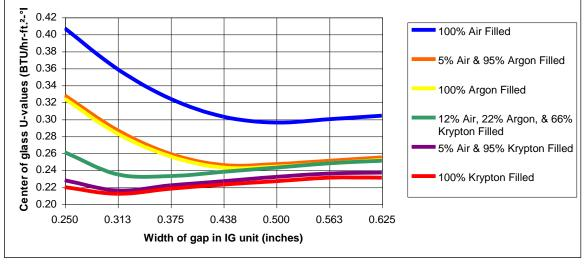




DOUBLE GLAZED INSULATING GLASS WITH SOLARBAN 60 (2) OR (3)

[Winter Nighttime U-values for various gas fill types					
Gap Width	100% Air	5% Air / 95%	100% Argon	12% Air / 22%	5% Air / 95%	100%
	Filled	Argon Filled	Filled	Argon / 66%		Krypton
				Krypton Filled	Filled	
.250	.41	.33	.32	.26	.23	.22
.312	.36	.29	.28	.24	.22	.21
.375	.32	.26	.26	.23	.22	.22
.437	.30	.25	.24	.24	.23	.22
.500	.30	.25	.24	.24	.23	.23
.562	.30	.25	.25	.25	.24	.23
.625	.30	.26	.25	.25	.24	.23

DOUBLE GLAZED INSULATING GLASS WITH SOLARBAN 60 (2) OR (3)



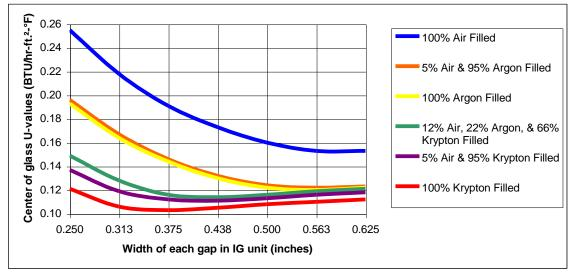
Center of Glass U-values for Double Glazed IG Units with Solarban 60 (2) or (3) and Clear Glass Other Lite



TRIPLE GLAZED INSULATING GLASS WITH SOLARBAN 60 (2) & (5)

	Winter Nighttime U-values for various gas fill types					
Gap Width	100% Air	5% Air / 95%	100% Argon	12% Air /	5% Air / 95%	100%
-	Filled	Argon Filled	Filled	22% Argon /	Krypton	Krypton
				66% Krypton	Filled	
				Filled		
.250	.26	.20	.19	.15	.14	.12
.312	.22	.17	.16	.13	.12	.11
.375	.19	.15	.14	.12	.11	.10
.437	.17	.13	.13	.11	.11	.11
.500	.16	.12	.12	.12	.11	.11
.562	.15	.12	.12	.12	.12	.11
.625	.15	.12	.12	.12	.12	.11

TRIPLE GLAZED INSULATING GLASS WITH SOLARBAN 60 (2) & (5)



Center of Glass U-values for Triple Glazed IG Units with Solarban 60 (2) & (5) and Clear Glass Middle Lite

To get a copy of the LBNL WINDOW5 computer program and other software related to the window industry, click on this Internet link. <u>http://windows.lbl.gov/software/</u>



HISTORY TABLE							
ITEM	DATE	DESCRIPTION					
Original Publication	4/22/2002	TD-121					
Revised and updated	5/4/2002	Added reference to TD-128					
Revision #2	2016-10-04	Updated to Vitro Logo and format					

This document is intended to inform and assist the reader in the application, use, and maintenance of Vitro Flat Glass products. Actual performance and results can vary depending on the circumstances. Vitro makes no warranty or guarantee as to the results to be obtained from the use of all or any portion of the information provided herein, and hereby disclaims any liability for personal injury, property damage, product insufficiency, or any other damages of any kind or nature arising from the reader's use of the information contained herein.